

# PRODUCT CATALOG

LED Driver IC Expert


**H**necoblect

## **About Macroblock**

Macroblock was founded in Taiwan in 1999. With a passion rooted in LED driver IC design, Macroblock positions as a mixed-signal driver IC design house focusing on opto-electronic applications and power management.

Not only have our drivers been used for the 2008 Beijing Olympics and Shanghai Expo 2010, whether it is a display found in Times Square, NYC, USA or in Tokyo Dome, Japan, Macroblock's driver ICs have been the preferred option due to our performance and reliability.





## CONTENTS

#### 01 LED Display

Hawkeye Solution Platform

SRAM Embedded S-PWM LED Driver

MOSFET for Time-Multiplexing LED Display

S-PWM LED Driver

**Multi-Function LED Driver** 

**Classic Constant Current LED Driver** 

#### 17 Full-Array Local Dimming LED Backlight

#### 21 Automotive Lighting

25 LED Lighting

All-Ways-On™ LED Driver DC/DC Converter DC/DC Controller

31 RGB Lighting AMUSE LED Driver RGB LED Driver

## **LED** Display

As the leading supplier in LED display driver ICs, our products have been chosen and applied towards various world-class events, landmarks, as well as venues with specific demands and strict requirements.





Moonshine XR Studio, Taiwan

### Hawkeye Solution: LED Driver IC Recommendation For Time-Multiplexing LED Displays

Category Specification		Hawkeye 100		Hawkeye 150		
Solution	High Bri	ghtness	Fine Pitch		Fine Pitch	
Driver IC	MBI5251	MBI5262	MBI5253	MBI5264	MBI5265	MBI5754 (for common cathode LED)
MOSFETs	MBI5989	MBI5989	MBI5989	MBI5989	MBI5989	MBI5981
HDR-Optimized *	•	•	-	•	•	•
Superior Image Quality	Solving the seven commo		a LED display	ine Dim Line	LED Dead Pixel	High Contrast Interference
Scan Design	Up to 8-scan	Up to 16-scan	Up to 32-scan	Up to 64-scan	Up to 96-scan	Up to 64-scan
Intelligent Power Saving	Dynamic+	Dynamic+	Dynamic+	Dynamic+	Dynamic+	Dynamic+
LED Failure Prediction	-	-	-	-	-	-
Board Level Circuitry			Reg	ular		
Output Current	2mA-45mA@V <sub>DD</sub> =5V	4mA-60mA@V <sub>DD</sub> =3.3V	0.5mA-20mAଢV <sub>DD</sub> =5V	0.5mA-20mA៧V <sub>DD</sub> =4.2V	0.5mA-20mA@V <sub>DD</sub> =4.2V	1.0mA-18mA@ V <sub>DD</sub> =2.8V&3.8V
Recommended Pixel Pitch Range	4mm~12mm	2mm~16mm	1.2mm~6mm	1mm~4mm	0.9mm~1.8mm	0.9mm~4mm

\* HDR-Optimized: 16-bit grayscale @ 4KHz refresh rate

### Hawkeye Solution: LED Driver IC Recommendation For Time-Multiplexing LED Displays

Category Specification	Hawke	eye 200	Hawkeye 250	Hawko	eye 300	Hawkeye 350	
Solution		Fine	Pitch	Ultra fine pitch, mini-LED, micro-LED			
Driver IC	MBI5353	MBI5762 (for common cathode LED)	MB15850	MBI5759 (for common cathode LED)	MBI5359	MBI5864	
MOSFETs	MBI5989	MBI5981		catnode LED)			
HDR-Optimized *	•	• •		•	•	•	
Superior Image Quality	Solving the seven of Ghosting Effect			ine Din	LED	Dead Pixel High Contrast Interference	
Scan Design	Up to 32-scan	Up to 32-scan	Up to 32-scan	Up to 3	32-scan	Up to 64-scan	
Intelligent Power Saving	Dynamic	Dynamic+	Dynamic+	Dynamic+	Dynamic+	Dynamic+	
LED Failure Prediction	-	-	-	•	•	•	
Board Level Circuitry	Simplified	Simplified	Simplified and Modular	Simplified a	and Modular	Simplified and Modular	
Output Current	0.5mA-20mA@ V <sub>DD</sub> =5V	0.5mA-10mA@ V <sub>DD</sub> =3.8V	0.5mA-20mA@V <sub>DD</sub> =4.2V	0.5mA-15mA@         0.5mA - 20mA@           V <sub>DD</sub> =2.8V&3.8V         V <sub>DD</sub> =4.2V   0.1mA - 5mA@V <sub>DD</sub> =3.3V			
Recommended Pixel Pitch Range	0.8mm~4mm	1.2mm~4mm	1.5mm~6mm	0.6mm~1.5mm	0.6mm~1.5mm	0.4mm~1mm	

\* HDR-Optimized: 16-bit grayscale @ 4KHz refresh rate

## SRAM Embedded S-PWM LED Driver

Driver ICs with built-in memory, primarily used in time-multiplexing display, are the highest level ICs today. Driver IC with built-in SRAM can greatly improve display refresh rate and utilization rate without damaging grayscale performance, and is the driver IC used in mainstream time-multiplexing display in the market today.



#### SRAM Embedded S-PWM LED Driver

		MBI5251	MBI5253	MBI5262	MBI5264	MBI5265	MBI5268	MBI5269		
LED Type		Common anode								
Scan Type					Typical					
No. of Output Cha	nnel	16	16	16	16	16	16	16		
Output Current Pe	er Channel	2~45mA	0.5~20mA	4~60mA	0.5~20mA	1.0~30mA	3.0~30mA	20~60mA		
Sustaining Output	t Voltage				7V	•				
Excellent Between Channels Output Current Accuracy Between ICs		<±1.5	% (typ.)	<±2.5% (typ.)	<±1.5	5% (typ.)	<±2.5	% (typ.)		
		<±1.5°	% (typ.)	<±3.0% (typ.)	<±1.5	% (typ.)	و (typ.) <±3.0% (typ.)			
Embedded MOSF	ET	-	-	-	-	-	-	-		
Frank Data stick	LED Open	•	•	•	•	•	•	•		
Error Detection	LED Short	-	-	-	-	-	-	-		
Current Gain		6-bit	6-bit	6-bit	6-bit	6-bit	6-bit	6-bit		
PWM Enhanceme	nt	-	-	•	•	•	•	•		
GCLK Multiplier		•	•	•	•	•	•	•		
Solving 7 Commo	n Problems *	•	•	•	•	•	•	•		
Intelligent Power	Saving	•	•	•	•	•	•	•		
S-PWM		13/14/15/16-bit	13/14-bit	13/14/15/16-bit	13/14/15/16-bit	13/14/15/16-bit	13/14-bit	13/14-bit		
Scan Design		Up to 8-scan	Up to 32-scan	Up to 16-scan	Up to 64-scan	Up to 96-scan	Up to128-scan	Up to 96-scar		
RoHS Compliant Package		SSOP24	SSOP24	SS0P24	SS0P24	SS0P24	SSOP24	SS0P24		
		QFN24	QFN24	-	QFN24	-	-	-		
Major Application	S		·	Tin	ne-multiplexing LED dis	play				

\* 7 Common Problems: Ghosting / High Contrast Interference / Color Shift / Non-uniformity (IC Controlled) / Dim Line at the 1st Scan Line / Gradient Dim Line / Dead Pixel Isolation

#### SRAM Embedded S-PWM LED Driver

		MBI5353	MBI5359	MBI5850	MBI5864	MBI5754 (Patented)	MBI5759 (Patented)	MBI5762 (Patented)	
LED Type			Commo	n anode		Common cathode			
Scan Type		Тур	ical	Scan-s	sharing	Typical			
No. of Output Cha	nnel	4	8	12	48	16	48	48	
Output Current Pe	er Channel	0.5~2	20mA	0.5~20mA	0.1~5mA	1~18mA	0.5~15mA	0.5~10mA	
Sustaining Output	Voltage	11	7V	5	7V	7V	17V	7V	
Excellent Between Channels			<±1.5% (typ.)		<±1% (typ.)	<±1.5	% (typ.)	<±2.0% (typ.)	
Output Current Accuracy	Between ICs		<±1.5% (typ.)		<±1% (typ.)	<±1.5	% (typ.)	<±2.5% (typ.)	
Embedded MOSFET		-	32	4	16	-	32	-	
Error Detection	LED Open	•	•	•	•	•	•	•	
Error Detection	LED Short	•	•	•	•	-	•	•	
Current Gain		Global/RGB				6-bit	Global/RGB	7-bit	
PWM Enhanceme	nt	-	•	•	•	•	•	• +	
GCLK Multiplier		•	•	•	•	•	•	•	
Solving 7 Commo	n Problems *	•	•	•	•	•	٠	•	
Intelligent Power	Saving	•	•	•	•	•	•	•	
S-PWM		13/14/15/16-bit	13/14/15/16-bit	13/14/15/16-bit	13/14/15/16-bit	13/14/15/16-bit	13/14/15/16-bit	13/14/15/16-bit	
Scan Design		Up to 32-scan	Up to 32-scan	Up to 32-scan	Up to 64-scan	Up to 64-scan	Up to 32-scan	Up to 32-scan	
DellC Compliants		QFN56	BGA104	SSOP24	QFN88	SSOP24	BGA104	QFN64	
RoHS Compliant I	-аскаде	-	-	-	BGA90	QFN24	-	-	
Major Application	S		·	·	Time-multiplexing LE	D display	•		


\* 7 Common Problems: Ghosting / High Contrast Interference / Color Shift / Non-uniformity (IC Controlled) / Dim Line at the 1st Scan Line / Gradient Dim Line / Dead Pixel Isolation

### MOSFET for Time-Multiplexing LED Display

	MBI5981	MBI5989	
No. of Output Channel	8	16	
MOSFET Type	NMOS	PMOS	
Output Current Per Channel	2.5A	3.5A	
Operation Voltage	3.3V ~ 5V	3.3V ~ 5V	
ON Resistance	170m ohm	180m ohm	
High Contrast Interference Elimination	•	•	
Upper Ghosting Effect Elimination	•	•	
Short-LED Color Stripe Elimination	•	•	
	SSOP16	SS0P24	
RoHS Compliant Package	QFN16	-	
Major Applications	For common cathode LED driver	For common anode LED driver	

# SUCCESS STORY

The World's Largest Outdoor Centre-Hung Video Display at Bristol Motor Speedway (BMS), USA (Courtesy of digiLED & Go Vision)



## S-PWM Technology

The Scrambled Pulse Width Modulation (S-PWM) technology enhances Pulse Width Modulation (PWM) by scrambling an image into several sub-images with the same color quality. Besides increasing the image refresh rate, this feature also supports flicker-free image and improves reliability when building a 16-bit grayscale LED display.

#### S-PWM LED Driver

		MBI5030	MBI5031	MBI5040	MBI5043		
No. of Output Channel		16					
Output Current Per Cha	nnel	8~90	)mA	2~60mA	1~45mA		
Sustaining Output Volta	ge		17V				
Excellent Output Between Channels			<±1.	5% (typ.)			
Current Accuracy	Between ICs		<±3% (typ.)		<±1.5% (typ.)		
Error Detection	LED Open	•	•	•	-		
	LED Short	-	-	•	-		
Thermal Shutdown		-	-	•	-		
Current Gain		8-bit		7-bit, 0%~100%	6-bit		
GCLK Multiplier		-			•		
Lower Ghosting Effect	Elimination	-	-	-	٠		
S-PWM		12 /16-bit	12-bit	12 /16-bit	16-bit		
Dot Correction		-	-	8-bit, Digital	-		
		SOP24	S0P24	SOP24	SSOP24		
RoHS Compliant Package		TSSOP24	TSS0P24	TSS0P24	QFN24		
		QFN24	QFN24	QFN24	-		
Major Applications			High refresh rate / Hig	gh grayscale LED display			

## Multi-Function LED Driver (PrecisionDrive<sup>™</sup> / Share-I-O<sup>™</sup> )

## Share-I-O<sup>™</sup> Technology

Share-I-O<sup>™</sup> technology features pin compatibility. Share-I-O<sup>™</sup>, additional functions can be added to LED drivers without adding extra pins and changing the printed circuit board (PCB) originally designed for conventional LED drivers.

#### **Multi-Function LED Driver**

		MBI5037	MBI5038	MBI5039				
No. of Output Channel			16					
Output Current Per Ch	annel	10-80mA	3~45mA	8~90mA				
Sustaining Output Volt	age		17V					
Excellent Output	Between Channels		<±1.5% (typ.)					
Current Accuracy	Between ICs	<±3% (typ.)	<±1.5% (typ.)	<±3% (typ.)				
	LED Open	•	•	•				
Error Detection	LED Short	•	•	•				
	Leakage	•	•	-				
Current Gain		-	•	•				
Power Saving		•	•	-				
		SOP24	SOP24	SOP24				
RoHS Compliant Package		SSOP24	SSOP24	SSOP24				
		-	-	QFN 24				
Major Applications		Comme	Commercial LED display, message sign, VMS traffic sign, bus sign					

## Classic Constant Current (PrecisionDrive™) LED Driver

## PrecisionDrive<sup>™</sup> Technology

The PrecisionDrive<sup>TM</sup> technology enhances the characteristics of current output and current accuracy, allowing viewers to enjoy a clear and refined image on the LED display. Driver ICs with this technology has a  $\pm 1.5\%$  current accuracy between output ports within each driver IC and a  $\pm 1.5\%$ deviation between driver ICs. The current varied with LED forward voltage change is no more than 0.1% per volt while the current varied with supply voltage change and ambient temperature change is restricted to 1%.

## Classic Constant Current (PrecisionDrive<sup>™</sup>) LED Driver

		MBI5025	MBI5026	MBI5035	MBI5124	
No. of Output Chann	el					
Output Current Per Channel		1~45mA	5~90mA	3~45mA	1~25mA	
Sustaining Output Vo	bltage		17V		7V	
Excellent Output	Between Channels	<±1.5% (typ.)	<±3% (typ.)	<±1.5% (typ.)	<±1.5% (typ.)	
Current Accuracy	Between ICs	<±1.5% (typ.)	<±6% (typ.)	<±3% (typ.)	<±1.5% (typ.)	
Lower Ghosting Effe	ect Elimination	-			•	
Low Knee Voltage		-			-	
		SOP24	SOP24	S0P24	SOP24	
		SS0P24	SSOP24	SSOP24	SS0P24	
RoHS Compliant Pa	скаде	-	P-DIP24	-	QFN24	
		-	SP-DIP24	-	-	
Major Applications		Commercial LED display, message sign		Commercial LED display (low power)	Commercial LED display, message sign	

## Full-Array Local Dimming LED Backlight

Macroblock's solution can realize thousands of zones local dimming far beyond the conventional solutions which only support tens of zones.




## Full-Array Local Dimming LED Backlight Driver IC

High Dynamic Range (HDR) is a new standard for the new era display equipment. Full-Array Local Dimming (FALD) is a necessary technology for LCD to meet HDR requirements. Macroblock introduces several FALD LED backlight driver ICs designed to cover every size LCD to integrate time-multiplexing architecture.

### FALD Backlight LED Driver

		MBI6322	MBI6328	MBI6329	MBI6334	MBI6353	MBI5353Q
No. of Output Char	nnel	32	48	48	64	48	48
	SPI	•	-	-	-	-	-
Transmission Interface	SPI W/Daisy Chain		•	٠	•	٠	-
	Daisy Chain	-	-	-	-	-	•
Transmission Method	Burst Mode	•	-	•	•	٠	-
Output Current Pe	er Channel	2~15mA	4~40mA	4~40mA	5~30mA	4~100mA	2-20mA
Sustaining Output	t Voltage	17V	55V	55V	17V	24V	17V
Excellent Output Current	Between Channels	<±2.0% (max.)	<±3.0% (max.)	<±3.0% (max.)	<±3.0% (max.)	<±3.0% (max.)	<±3.5% (max.)
Accuracy	Between ICs	<±2.0% (max.)	<±3.0% (max.)	<±3.0% (max.)	<±3.0% (max.)	<±3.0% (max.)	<±7.0% (max.)
Scan Design		Up to 16-scan	Up to 8-scan	Up to 8-scan	Up to 8-scan	Up to 4-scan	Up to 32-scan
Embedded MOSFI	ET	16	-	-	-	-	-
PWM Enhanceme	nt	•	-	-	•	•	-
S-PWM		10/11/12/13/14-bit	12/13/14-bit	12/13/14-bit	12-bit	12-bit	13/14/15/16-bit
Current Gain		3-bit	8-bit	8-bit	8-bit	8-bit	3-bit/Global 7-bit/Group
Feedback Control		•	•	•	•	•	-
Error Detection	LED Short	•	٠	•	•	•	•
EITOF Detection	LED Open	•	•	•	•	•	•
Thermal Protectio	n	•	•	•	•	•	•
RoHS Compliant P	ackage	QFN-64 7×7	QFN-64 9×9	QFN-64 9×9	BGA 5×11	QFN-688×8	QFN-56 8×8
Major Applications	5	Laptop, Tablet, Watch, Protable Device	Monitor, TV	Monitor, TV	Laptop, Tablet	Monitor, TV	CID



## Automotive Lighting Driving Safety with Innovation

Macroblock has a series of LED driver ICs that passed AEC-Q100 for automotive lighting.

## **Automotive Lighting Driver IC**

Switch and/or linear type drivers and controllers are targeted for LED lamps in vehicles. The optimized technical and protection features help strengthen system reliability for automobiles.

#### AEC-Q100 Automotive Driver

		MBI6657Q	MBI6659Q	MBI6665Q	MBI6671Q	MBI1841Q
Topology		Buck	Buck/ Const. Frequency	Multi-topolofy/ Const. Frequency	Multi-topology	Linear
Max. Channe	el Current	1.2A	2.5A	1.5A	By External MOSFET	150mA×8
Max. Sustain	ing Voltage	45V	45V	71V	71V	50V
Supply Volta	ge	6~40V	5~45	6~65V	5.4~65V	6~50V
Switching or	n Resistance	0.3Ω	0.25Ω	0.27Ω	-	-
AEC-Q100		SOP8	SOP8	TSSOP20	TSSOP14	QFN
Dimming Method	Digital	•	•	•	•	•
	Analog	•	•	•	•	-
	Built-in Pattern	-	-	-	-	•
	LED Open/Short	•	•	•	•*	• **
	Thermal Fold- back	•	•	•	-	•
Protection	ОТР	•	•	•	•	•
	UVLO	-	•	•	•	٠
	OCP	•	•	•	-	-
	Soft Start-up	-	•	•	-	-
RoHS Comp	liant Package	SOP8	SOP8	TSS0P20	TSSOP14	QFN
Major Applications		DRL/Fog Lamp/ Interior Lamp/ Rear Lamp	DRL/Fog Lamp/ Interior Lamp/ Rear Lamp	DRL/Fog Lamp/ Interior Lamp/ Head Lamp/Rear Lamp	Head Lamp/DRL/ Fog Lamp	DRL/Fog Lamp/ Interior Lamp/ Rear Lamp


		MBI5353Q		
No. of Output Cha	annel	48		
Output Current P	er Channel	2-20mA		
Sustaining Output Voltage		17V		
AEC-Q100		QFN		
Excellent Output Current	Between Channels	<±3.5% (max.)		
Accuracy	Between ICs	<±7.0% (max.)		
Scan Design	-	Up to 32-scan		
S-PWM		13/14/15/16-bit		
Current Gain		3-bit/Global 7-bit/Group		
Error	LED Open	•		
Detection	LED Short	•		
Thermal Protecti	on	•		
RoHS Compliant	Package	QFN56 8×8		
Major Application	าร	Brake Lamp/Rear Lamp/LED Display/ Backlight		

\* LED short protection should be supported by external circuit

\*\* LED short/open protections are only supported by certain patterns

## LED Lighting Illumination as a Service

Look no further if you're finding the next driver IC to be used in your LED lighting products. We are humbled by our worldwide customers' support and pledge to continue to improve our products and service.



## LED Driver for General LED Lighting

DC/DC converters and AC/DC controllers are specifically designed for LED lighting applications that require large power consumption. The constant current and high power efficiency meet the safety and reliability standards required for LED lighting applications.

### All-Ways-On<sup>™</sup> LED Driver

		MBI1801	MBI1802	MBI1804	MBI1812	MBI1816	MBI1824	MBI1828	MBI1838	
Тороlogy			Linear							
No. of Output Channe	el	1	2	4	2	16	4	8	8	
Excellent Output Current Accuracy	Between Channels (typ.)	-	1	%	3%	3%	1%			
current Accuracy	Between ICs (max.)		`		6	%				
Output Current Per	Channel	50mA~1.2A	40~360mA	240mA	360 mA	60mA	120mA	60mA	80mA	
Sustaining Output V	oltage			17V			50V 70V			
Supply Voltage			5V		12V	5V	8~40V			
	Digital	•	•	٠	-	•	•	•	•	
Dimming Method	Analog	-	-	-	•	-	-	-	-	
	Thermal Shutdown	•	•	٠	•	•	-	•	•	
<b>D</b> :	Thermal Error Flag	-	•	-	-	-	-	•	-	
Protection	LED Open/ Short	-	-	-	-	-	-	•	•	
Error Detection		-	-	-	-	-	-	•	•	
		T0265	SOP8	SOP8	SOP8	TSSOP20	SOP8	TSSOP16	TSS0P24	
RoHS Compliant Pac	скаде	-	-	-	-	-	-	QFN24	-	
Major Applications					LED lighting, au	tomotive lighting				

#### DC/DC Converter

		MBI6646	MBI6651	MBI6652	MBI6653	MBI6655	MBI6656	MBI6657	MBI6658	MBI6659	MB16660	MBI6661	MBI6662
Topology		Buo	ck / Hysteretic I	PFM	Buck		Buck / Hys	teretic PFM		Buck/ Const. Frequency	Buck / Hys	teretic PFM	PFM( Const FSW)
Common A	node	٠	-	-	-	-	-	-	•	-	-	-	•
Max. Outpu Channel	t Current Per	1	A	750mA		1A		1.2A*	2A	2.5A	500mA	1A	2A
Max. Sustai	ining Voltage	4	DV	32V	65V	40V	45V	45V	36V	45V		75V	
Supply Volta	age	6~36V	9~36V	6~30V	4.5~65V	6~36V	6~40V	6~40V	4.5~32V	5~45V	9~0	60V	4.5~65V
Switch on R	Resistance (Typ.)	0.6Ω	0.4	45Ω		0.3Ω		0.25Ω	0.12Ω	0.25Ω	0.3	5Ω	0.2Ω
Dimming	Digital	٠	•	•	•		•	•	•	•	•	•	•
method	Analog		-	-		-	•	•	-	-	-	-	-
	LED Open		٠	٠			•			•		٠	
	LED Short	۲		•			•	•	-	•			•
	Thermal Shutdown	٠	•	•	•	•	•	•	•	•	•	•	•
	Start-up	•	•	•	•	•	•	•	-	-		•	•
	UVLO	•	•	-	•	-	•	•		•		•	•
Protection	OCP/OCL	٠	-	-	•	•	•**	•	-	•		•	•
	Thermal Fold-back	-	-	-	-	-	-	•	-	•	-	-	-
	OTP Error FLAG	-	-	-	-	-	-	-	•	-	-	-	-
	OCP Error FLAG	-	-	-	-	-	-	-	•	-	-	-	-
	Soft Start-up	-	-	-	-	-	-	-	-	•	-	-	-
		SOP8	T0252	MS0P8	S0P8	SOP8	T0252	SOT89	SOP8	S0P8	T0252	T0252	SOP10
		SOT89	MS0P8	SOT23	MS0P8	SOT89	SOP8	SOT23	-	DFN10	SOP8	SOP8	-
конь Сотр	RoHS Compliant Package		SOT23	-	-	-	SOT89	-	-	-	-	-	-
		-	-	-	-	-	SOT23	-	-	-	-	-	-
Major Appli	cations	MR11, N	/R16, Flood lig	ht, PAR light, wa	all wash light, s	tage light, pane	l light, emerger	ncy lighting, stro	eet light, tunne	l lighting, high p	ower LED light	ing, automotive	lighting

\* 1.2A for SOT89 package only and 1A for SOT23 Package.

\*\* Protection feature may vary from different versions.

#### DC/DC Converter

		MBI6663	MBI6664	MBI6665		
Topology		Buck / Hysteretic PFM	Buck / Hysteretic PFM	Multi-topolofy/ Const. Frequency		
Common An	ode	-	•	-		
Max. Output Channel	Current Per	1A	2A	1.5A		
Max. Sustair	ning Voltage	75V	71V	71V		
Supply Volta	ge	6~65V	4.5~65V	6~65V		
Switch on Re	esistance (Typ.)	0.3Ω	0.2Ω	0.27Ω		
Dimming	Digital	•	•	•		
method	Analog	•	-	•		
	LED Open	•	•	•		
	LED Short	•	•	•		
	Thermal Shutdown	•	•	•		
	Start-up	•	•	-		
Protection	UVLO	•	•	•		
Protection	OCP/OCL	•	•	•		
	Thermal Fold- back	-	-	•		
	OTP Error FLAG	-	•	•		
	OCP Error FLAG	-	•	•		
	Soft Start-up	-	-	•		
RoHS Compliant Package		T0252	T0252 S0P8			
		SOP8 -		QFN20		
		SOT89	-	-		
Major Applications		MR11, MR16, Flood light, PAR light, wall wash light, stage light, panel light, emergency lighting, street light, tunnel lighting, high power LED lighting, automotive lighting				

## DC/DC Controller

		MBI6671	MBI6672	MBI6673	MBI6674			
Topology		Multi-topology / PFM	Constant Off Time with Peak Current Detection	Single Inductor Multi Output / PFM	Constant Off Time with Peak Current Detection			
Max. Output Current Per Channel		By External MOSFET						
Supply Volta	Supply Voltage		6~60V	9~55V	6~65V			
	Digital	•	•	-	•			
Dimming Method	Analog	•	-	-	-			
Hethou	Shunt Dimming	-	٠	•	•			
	LED Open	•*	-	•	•			
	LED Short	•*	-	-	-			
Protection	Thermal Shutdown	•	•	•	•			
	OVP	•	-	-	-			
	UVLO	•	•	•	•			
	OCP	-	-	•	-			
RoHS Compliant Package		TSS0P14	TSSOP14	TSS0P24	TSS0P24			
Major Applications		High power LED lighting, automotive lighting	High power LED lighting, stage lighting					

\* LED open /short status can be reported by the FLT pin



## **RGB Lighting**

Including RGB LED drivers for architectural lighting and backlight & lighting solutions for consumer electronics.



## **AMUSE LED Driver**

# Professional RGB LED Backlight & Lighting Solution for Consumer Electronics

- SPI & I<sup>2</sup>C control interface
- Excellent output current accuracy enables precise color lighting
- Built-in auto breath lighting function with gamma correction

#### AMUSE LED Driver

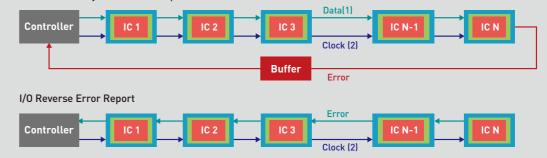
		MBIA043	MBIA045	MBIA128	MBIA129
No. of Outpu	t Channel	16	16	12	12
					SPI 15MHz
Control Interface		Proprietary SPI-like	Proprietary SPI-like	SPI 15MHz	I <sup>2</sup> C 3.4MHz
Embedded MOSFET		-	-	4	8
Scan Type		Static	Static	Scan-sharing	Typical
Scan Design		-	-	Up to 20-scan	Up to 8-scan
LED Matrix C	Configuration	-	-	Up to 400 RGB pixels	Up to 32 RGB pixels
Output Curre	ent Per Channel	2~45mA	1~45mA	5~40mA	5~45mA
Output	Between Channels	<±1.5% (typ.)	<±2.0% (typ.)	<±1.5% (typ.)	<±3.0% (typ.)
Current Accuracy	Between IC Devices	<±3.0% (typ.)	<±2.5% (typ.)	<±2.5% (typ.)	<±6.0% (typ.)
Supply Volta	ge	3V ~ 5.5V	3.3V ~ 5V	5V	5V
I/O Level		V <sub>DD</sub>	V <sub>DD</sub>	3.3V / 5V Selectable	1.8V~5V
Sustaining 0	utput Voltage	17V	17V	7V	5.5V
PWM		10-bit	16 /10-bit	10 / 8-bit	8-bit
Current Gain	1	R-ext	6-bit	8-bit	8-bit
Ghosting Effe	ect Elimination	-	•	•	•
	LED Open	-	-	•	•
Error Detection	LED Short	-	-	•	•
2010011011	LED Pixel Short	-	-	•	-
	Channel Output Shift	-	•	•	Group output shift
EMI Noise	PWM Forward/Backward Counting	•	•	•	Only Forward
Reduction	Output Slew Rate Control	-	-	•	-
	PWM Enhancement	-	-	•	-
Destantion	Thermal	-	-	•	•
Protection	Over Current	-	-	•	-
Intelligent Power Saving		-	-	•	•
Auto Breath Function		-	-	•	-
RoHS Compliant Package		SS0P24	SSOP24	TSSOP28	QFN40
		-	QFN24	QFN28	-
Major Applications		LED lighting for gaming keyboard, home appliance	LED lighting for gaming keyboard, home appliance	LED lighting for gaming keyboard, home appliance, IoT device, MIDI controller	LED lighting for gaming keyboard, home appliance, IoT device, MIDI controller

## **RGB LED Driver for Architectural Lighting**

## **Bi-Directional Transmission**

- Data transmission mode: forward transmission
- Error report mode: reverse transmission

In traditional designs, the Error report feature is achieved by connecting one additional wire from the last IC to the controller and a signal buffer. With I/O bi-directional transmission, the same wire connecting the controller to the ICs is used to report information back to the control system. This not only improves communication between control systems and light fixtures but also saves wire costs.



Traditional Daisy-Chain Error Report

#### **RGB LED Driver**

		MBI6023	MBI6024	MBI6033	MBI6034	MBI6030
No. of Output Channel			3×1			
Transmission Interface	Тороlоду		2-Wire			
	Clock Integrity		Clock Regeneration			
	Bi-directional	-	-	-	•	-
Constant Outp	ut Current Range Per Channel		5~150mA			
Sustaining Ou	tput Voltage	1:	7V	2	40V	
Supply Voltage	2	3~5	5.5V	3~5.5\	7~30V	
Built-in LDO		-	-	•	•	•
S-PWM			16/10-bit			
PWM		•	•	•	•	•
Dot Correction		-	8/6-bit	-	-	6-bit
Current Gain		-	-	•	•	-
	LED Open	-	-	-	•	-
Error	LED Short	-	-	-	•	-
Detection	Wire Disconnection	-	-	-	•	-
	Thermal Protection	-	-	-	-	•
RoHS Compliant Packge		SSOP24	SS0P24	SS0P24	SSOP24	SSOP16
		QFN24	QFN24	QFN24	QFN24	QFN24
		-	-	TSSOP24	TSS0P24	-
Major Applications			LED cluster			

## **Contact Us**

- TEL +886-3-579-0068
- **FAX** +886-3-579-7534
- MAIL info@mblock.com.tw
- ADD Floor 6-4, No.18, Pu-Ting Rd., Hsinchu City 30072 Taiwan
- WEB www.mblock.com.tw





## **INNOVATE FOR LIGHT**



 TEL
 +886-3-579-0068

 FAX
 +886-3-579-7534

 MAIL
 info@mblock.com.tw

 ADD
 Floor 6-4, No.18, Pu-Ting Rd., Hsinchu 30072, Taiwan

 WEB
 www.mblock.com.tw



